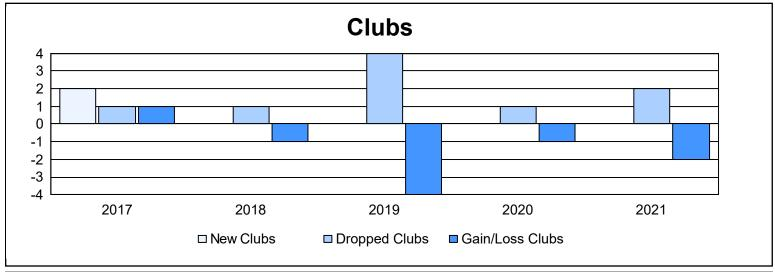
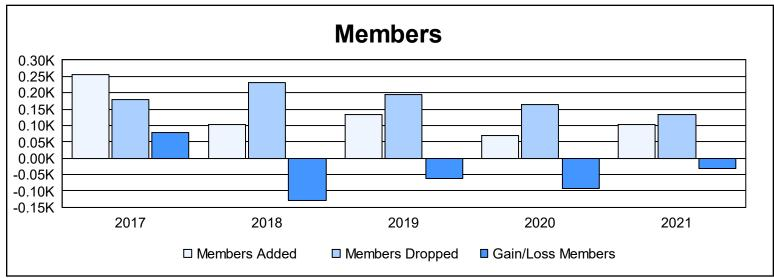
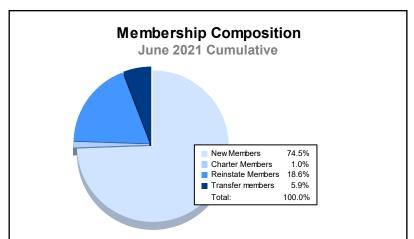
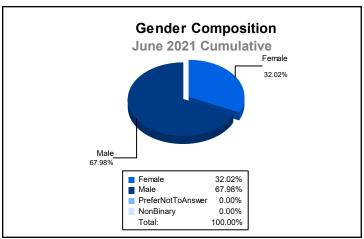
District 31 N As of June 2021 Cumulative

Year	New Clubs	Dropped Clubs	Gain/ Loss Clubs	New Members	Charter Members	Reinstate Members	Transfer Members	Total Member Added	Total Members Dropped	Gain/ Loss Members
2016-2017	2	1	1	187	52	7	11	257	180	77
2017-2018	0	1	-1	98	0	1	5	104	232	-128
2018-2019	0	4	-4	111	3	8	10	132	193	-61
2019-2020	0	1	-1	66	0	3	1	70	163	-93
2020-2021	0	2	-2	76	1	19	6	102	133	-31
Average	0	2	-1	108	11	8	7	133	180	-47









MBR0065 Page 2 of 2 5/10/2022 2:55:32AM